

### **CITY OF BRAWLEY**

Capital Improvement Plan Overview

FY2025/26 Budget

**CIP Study Session** 

**Finance Department** 

February 4 , 2025



### **Today's Presentation**

- Current Capital Improvement Projects and Potential Carryovers to FY2025-26
- Citywide Proposed FY25-26 Capital Improvements Projects (Non-Public Works)
- Public Works Proposed FY25-26 Capital Improvement Projects All divisions





### FY24/25 CIP Budget Overview

- The Total CIP Budget is \$27.7 M New Funding - \$13.1M Carryover Funding - \$14.6M
- The Total CIP Budget includes 37 projects: New Projects – 11 Carryover Projects - 26

	Wastewater 11%	Airport 1% Polici	FireParks & Rec	Library 2%	Street Improvements
Water 15%					67%

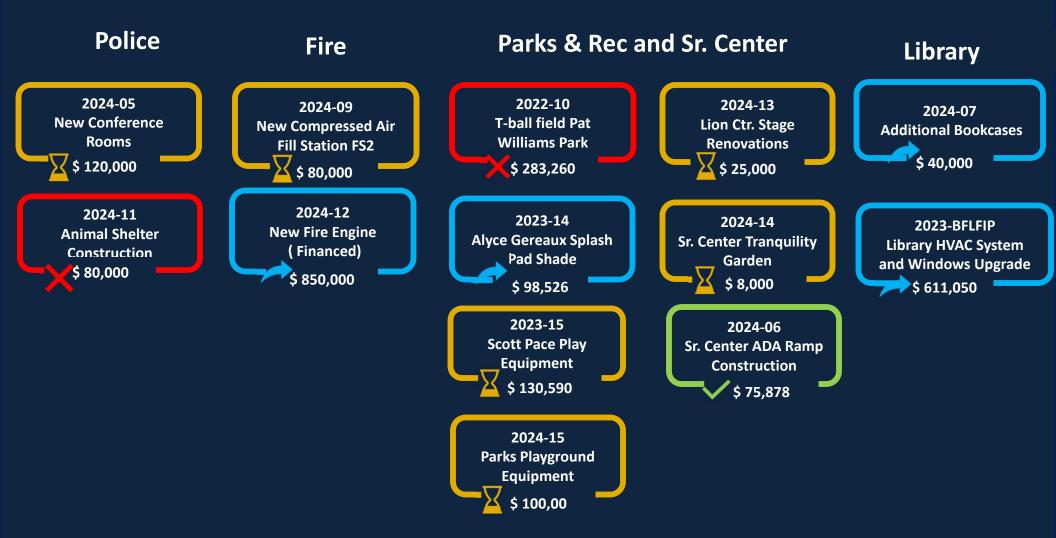
Department	Total CIP		
Police	\$ 195,469		
Fire	\$ 80,000		
Parks & Rec	\$ 725,648		
Library	\$ 651,050		
Street Improvements	\$ 18,723,171		
Water	\$ 4,255,001		
Wastewater	\$ 2,962,133		
Airport	\$ 190,593		
TOTAL	\$ 27,783,065.00		

### \$27.7 M Approved for FY24-25 = 37 Projects



### FY24/25 Current CIP Projects

#### Non- Public Works

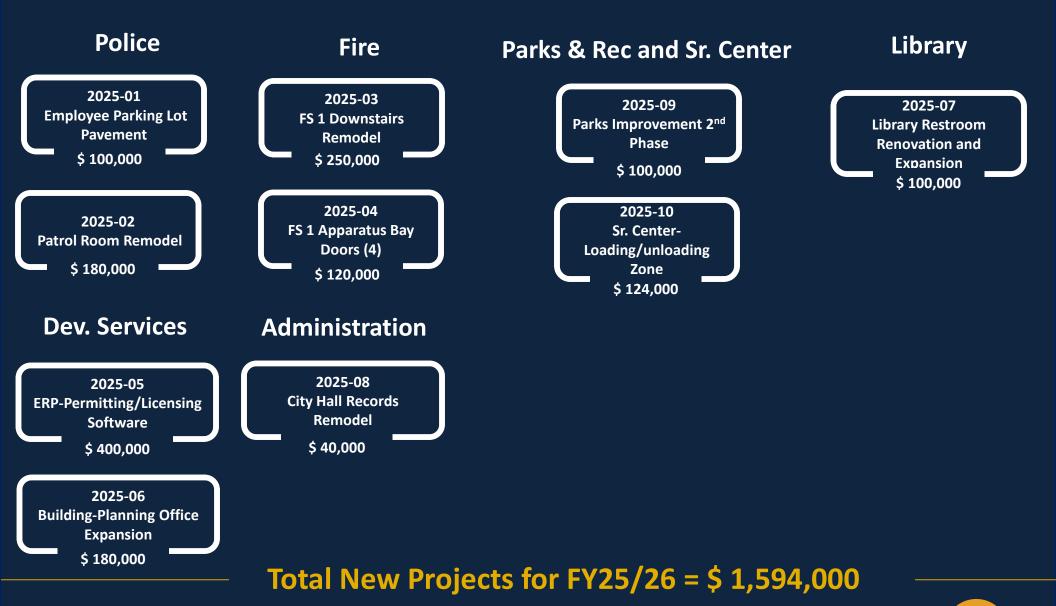


Total Carryover Projects to FY25/26 = \$ 1,824,279



### FY25/26 New CIP Projects

#### Non- Public Works





### **CIP Funding Sources Overview**

#### Non-Public Works

Funding Description	Carryover Funding	New Funding	FY2025/26 Budget	% of Total
Development Impact Fees	163,229	530,000	693,229	20%
General Fund (1)		1,064,000	1,064,000	62%
Grant/ One-time funding	611,050	-	611,050	18%
			• • • • • •	
Grand Total	\$ 774,279	\$ 1,594,000	\$ 2,368,279	100%

• 15-year Fire Engine Lease \$ 1,050,000 Est.

• (1) General Fund Capital Outlay allocations are subject to change based on the preliminary operating budget baseline.

#### Total Non Public Works Projects for FY25/26 =14, \$ 3.4M



### FY24/25 Current CIP Projects

#### Public Works- Streets Division



Total Carryover Projects to FY25/26 = \$ 4,929,771



### FY25/26 New CIP Projects

#### **Public Works- Streets Division**



#### Total New Projects for FY25/26 = \$ 3,993,740



### **CIP Funding Sources Overview**

#### Public Works- Streets Division

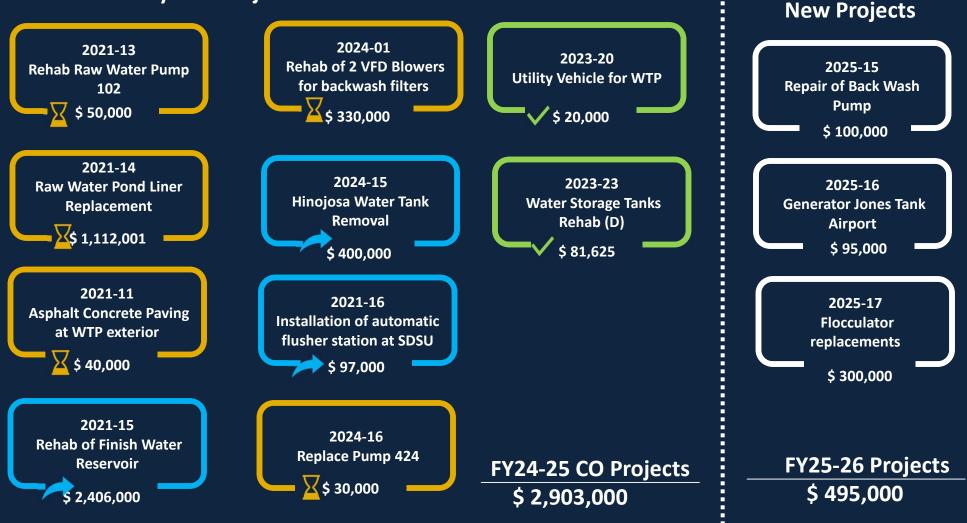
Funding Description	Carryover	New	FY25/26 Total	% of Total
Gas Tax Fund	110,000		110,000	1%
SB1 Road Maintenance	147,550		147,550	2%
Measure D Fund	144,006	2,298,810	2,442,816	27%
CMAQ Funds	700,000		700,000	8%
Highway Relinquishment	876,527		876,527	10%
STBG Funds Grants/ One-time	509,000		509,000	6%
funding	2,442,689	1,694,930	4,137,619	46%
Total FY25/26 Funding	\$4,929,772	\$3,993,740	\$8,923,512	100%



### FY24/25 & FY25/26 CIP Projects

#### **Public Works- Water Division**

#### **Carryover Projects**

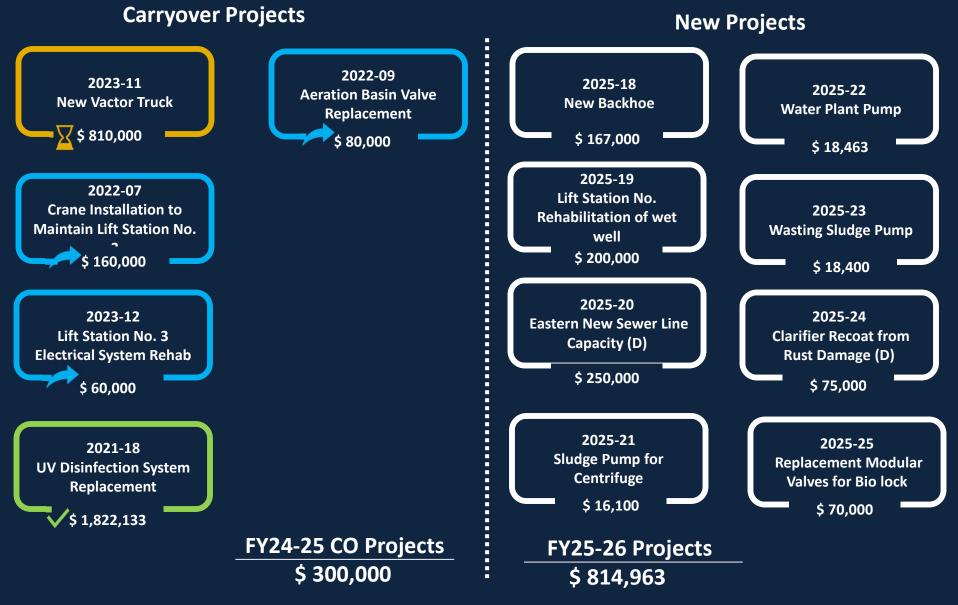


Total CIP Water Projects FY25/26 = \$ 3,202,000



### FY24/25 & FY25/26 CIP Projects

#### Public Works- Wastewater Division



Total CIP Wastewater Projects FY25/26 = \$ 1,114,963



### FY24/25 & FY25/26 CIP Projects

#### Public Works- Airport



#### Total CIP Airport Projects FY25/26 = \$1,372,993



### FY25/26 CIP Citywide Founding Sources Overview

Funding Description	Carryover Funding	New Funding	FY2025/26 Budget	% of Total
Airport Fund	-	54,875	54,875	0%
Development Impact Fees	260,229	780,000	1,040,229	6%
Gas Tax Fund	110,000	83,500	193,500	1%
General Fund	-	1,064,000	1,064,000	6%
Grants/ One-time funding	4,683,357	2,792,430	7,475,787	44%
Highway Relinquishment	876,527	-	876,527	5%
Measure D Fund	144,006	2,298,810	2,442,816	14%
SB1 Road Maintenance	147,550	-	147,550	1%
Waste Water Fund	300,000	481,463	781,463	5%
Water Fund	2,606,000	495,000	3,101,000	18%
Grand Total	\$ 10,177,669	\$ 8,050,078	\$ 17,177,747	100%

FY25/26 CIP Budget includes 50 Projects for Funding





## **Q&A + Direction**



### FY2025/26 Budget

- Continue to evaluate funding sources
- Continue to refine cost estimates
- Incorporate any changes from tonight's discussion
- Next Budget study session :

March 18 2025 – Budget Study Session 1 General Fund & Enterprise Funds



# THANK YOU!

For more information on the FY2025-26 Budget :

